

# Curriculum Plan (2023-24) Class IV ENGLISH

#### **Learning Objectives:**

- To develop and enhance **listening skills** to help learner of English cope effectively with listening in real life situations such as :
- Participating in a conversation face to face.
- Responding suitably to instructions/situations/interactions.
- Taking part in a lesson discussion.
- Listening to the radio/ watching T.V.
- To develop and enhance reading skills and competencies.
- Reading the content correctly in context.
- Breaking the symbols into relevant and meaningful informal group of words.
- Decoding or constructing the meaning of those groups of words.
- Responding to the material appropriately.
- To develop and enhance **speaking skills** and functions of spoken language.
- Use language as a means of expressing values and judgments.
- Select appropriate words and sentences according to the proper situation.
- Express and respond to personal feelings, emotions and ideas.
- Respond to conversations and dialogues in unfamiliar situations.
- Describe an event in correct sequence in simple words and narrate stories and experiences.
- To develop and enhance writing skills.
- Use of linkers and clauses.
- Identification of topic, concluding sentence and supporting details.
- Write content cohesively and coherently.
- Differentiate between formal and informal writing.
- Appropriate use of grammar, vocabulary and language in reference to context.

#### TERM 1

## **READING BONUS BOOK** -The Jungle Book

#### **APRIL**

LESSON/ TOPIC	STRATEGY & ACTIVITIES	LEARNING OUTCOMES
UNIT – SPORTS L- A True Friend (SDG-4 SDG-17)	<ul> <li>Brainstorming session</li> <li>GO- Qualities of a true friend</li> <li>Idioms on Friendship</li> <li>Thank you/Apology card</li> </ul>	<ul> <li>The learners will-</li> <li>Enhance vocabulary, learn antonyms, and understand simple past tense.</li> <li>Values incorporated</li> </ul>
		<ul> <li>True friendship, caring attitude ,Sportsmanship</li> </ul>

Informal Letter Writing	<ul> <li>Importance of a handwritten letter</li> <li>Explanation of the format</li> <li>Sample Writing</li> <li>Letter based on Lesson- A True Friend</li> </ul>	<ul> <li>Learn to write Informal letter with correct format.</li> <li>Learn to express their views and ideas.</li> <li>Be able to write in a meaningful and logical sequence.</li> </ul>
Articles	<ul> <li>Difference between Consonant and Vowel sound.</li> <li>Choose the correct option.</li> <li>Fill in the blanks.</li> </ul>	Understand the concept of articles and apply them in speaking and writing English.
Homophones	<ul> <li>Choice is yours.</li> <li>Choose the correct option.</li> <li>Art Integration: Draw and Make Sentences.</li> </ul>	Understand the concept of homophones, differentiate and use them accordingly in sentences.
Reading Comprehension	What is Really Important Sub skills: Character Analysis	<ul> <li>To cultivate the love for reading in the students.</li> <li>To develop their critical and thinking skills</li> </ul>
CMSK	<ul> <li>Asking for opinions</li> <li>Giving Opinions</li> <li>Agreeing with an opinion</li> <li>Disagreeing with an opinion</li> </ul>	Develop day to day communication skills.
Phonetics	<ul> <li>A</li> <li>B</li> <li>C</li> <li>D</li> </ul>	To identify different alphabet sounds, practice their pronunciation and use correctly in daily life.

# MAY

LESSON/ TOPIC	STRATEGY & ACTIVITIES	Learning outcome
L- Mix up at birth (SDG-3)	<ul><li>Discussion on sportsmanship</li><li>Role play of your favourite</li></ul>	The learners will be able to  • Get inspired by the struggles and hardships of the sportsperson.  • Values incorporated

	sports person	Hard work, honesty, discipline Sportsmanship.
Informal Writing	Practice of informal letter writing	<ul> <li>Learn to express their views and ideas.</li> <li>Be able to write in a meaningful and logical sequence.</li> </ul>
Nouns and its Kinds	<ul> <li>Naming and drawing different objects from their surroundings.</li> <li>Game: Name-place- animal-thing.</li> <li>Differentiation between Proper &amp; Common Nouns.</li> <li>Exercises based on Collective Nouns.</li> </ul>	<ul> <li>Identify and pick out naming words.</li> <li>Classify naming words.</li> <li>Understand the concept of collective nouns.</li> </ul>
Gender	<ul> <li>Understanding the concept of gender through examples</li> <li>Classifying gender as masculine, feminine, common and neutral.</li> <li>Changing the gender exercises.</li> <li>Game: Find your opposite gender</li> </ul>	<ul> <li>Classify the nouns as Masculine, Feminine, common and Neutral.</li> <li>Change the gender of the given noun.</li> </ul>
Reading Comprehension	Sub skill: Sequencing	<ul><li>Appreciate the beauty of the text.</li><li>Enhance their logical thinking.</li></ul>
CMSK	<ul><li>Insisting</li><li>Offering food</li><li>Offering help</li></ul>	Develop day to day communication skills.
Phonetics	• E • F • G	To identify different alphabet sounds, practice their pronunciation and use correctly in daily life.

# **JULY**

LESSON/ TOPIC	STRATEGY & ACTIVITIES	Learning outcome

Jungle Safari SDG-4 And 15	<ul> <li>Differentiating between zoo and wildlife sanctuary.</li> <li>Making a list of things required for travelling to a wildlife sanctuary.</li> <li>Activity-Comic strip on 'Save Animals.'</li> <li>Watching Movie' The Jungle Book.'</li> </ul>	The learners will be able to- Learn to appreciate the natural surroundings.  Observe and learn the usage of simple past tense.  Express their ideas coherently  Value incorporated: Appreciating the natural beauty of a place.  Love for nature and animals.
Pronouns	<ul><li>What went wrong (editing)</li><li>Pass the pronoun</li></ul>	<ul> <li>Understand the usage of pronouns.</li> <li>Effectively use pronouns in sentences.</li> </ul>
Paragraph Writing	<ul> <li>List ideas related to the topic.</li> <li>Plan the point of view and verb tense to be used.</li> <li>Plan the sequence in which ideas will be expressed.</li> </ul>	<ul> <li>Develop their ideas, imaginative skills.</li> <li>Write a paragraph containing a topic sentence, supporting details and conclusion</li> </ul>
Reading Comprehension	Sub skill: Sequencing	<ul><li>To enhance their vocabulary.</li><li>To enhance their logical thinking.</li></ul>
CMSK	<ul> <li>Accepting and refusing an offer</li> <li>Inviting</li> <li>Accepting an invitation</li> <li>Refusing an invitation</li> </ul>	Develop day to day communication skills
Phonetics	<ul><li> H</li><li> I</li><li> J</li><li> K</li></ul>	To identify different alphabet sounds, practice their pronunciation and use correctly in daily life.

## **AUGUST**

LESSON/ TOPIC	STRATEGY & ACTIVITIES	Learning outcome
Travel Plans SDG-13,15	<ul> <li>Recitation of the poem.</li> <li>Central idea.</li> <li>Rhyming scheme</li> <li>'Travel ad'</li> <li>Graphic Organizer</li> </ul>	<ul> <li>The students will be able to-</li> <li>Appreciate the imagination of the poet.</li> <li>Identify rhyming words and scheme.</li> </ul>
Describing Words	<ul> <li>Riddle game using adjectives. (activity).</li> <li>Describe yourself or your friend using positive adjectives.</li> <li>Miscellaneous Worksheets</li> </ul>	<ul> <li>Understand the concept of describing words.</li> <li>Develop creative thinking, alertness and sharpen mental ability.</li> </ul>
Notice Writing	<ul> <li>Explanation of the purpose of notice writing.</li> <li>Explanation of the format.</li> <li>Apply describing words</li> </ul>	Learn to give relevant information about an object.
Verbs  And  Simple present ,Present  Continuous Tense	<ul> <li>Three forms of the verbs</li> <li>Dumb Charades</li> <li>Fill in the blanks.</li> <li>Timeline</li> </ul>	<ul> <li>Identify verbs in various sentences.</li> <li>Learn by doing.</li> <li>Use correct form of the verb while speaking and writing.</li> </ul>
Reading Comprehension	Curious town Sub skill: Main idea	<ul> <li>To enhance their vocabulary.</li> <li>To appreciate the humour element.</li> </ul>
CMSK	<ul> <li>Giving orders</li> <li>Requesting</li> <li>Agreeing to a request</li> <li>Refusing a request</li> </ul>	Develop day to day communication skills

• L	<ul> <li>To identify different alphabet sounds,</li> </ul>
• M	practice their pronunciation and use
• N	correctly in daily life.
• O	
	• M • N

## **SEPTEMBER**

# Revision and First Term Exam

# TERM -2, OCTOBER

# **READING BONUS BOOK** -Charlie and the Chocolate Factory

LESSON/ TOPIC	STRATEGY & ACTIVITIES	LEARNING OUTCOMES
The rich lady and the Artist  SDG-4,8	<ul> <li>Reading of the chapter.</li> <li>Brainstorming Session-Is being clever a virtue or vice?</li> <li>GO-Cause and effect</li> <li>Dress up in any profession's costume along with tools and speak a few lines about it.</li> </ul>	The students will be able to-  Comprehend the thought and idea contained in the chapter.  Analyze the characters.  Understand the importance of intelligence and presence of mind in the story.  Value incorporated  Positive attitude ● Competence ● Value of money
Writing skills  Formal letter and Application  writing	<ul><li>Format writing</li><li>Sample Model Writing</li></ul>	<ul> <li>Improvisation of writing skills.</li> <li>To write coherently.</li> </ul>
Tenses Simple Past and Past Continuous	<ul><li>Timeline</li><li>Live Worksheets</li><li>Story Narration</li></ul>	<ul> <li>Use the correct form of the verb while speaking and writing.</li> <li>Express their ideas and incident confidently.</li> </ul>

The Foolish men SDG-4	<ul> <li>Discussion-How wit and Humour make life easier</li> <li>Role play</li> <li>GO-Compare and Contrast the Character</li> <li>Jewellery Making</li> </ul>	<ul> <li>Understand the genre and analyze the theme of the story.</li> <li>Understand the importance of Right Decision.</li> </ul>
Reading Comprehension	<ul> <li>Sub skills: Character traits</li> <li>Cause and effect</li> </ul>	<ul> <li>To cultivate the love for reading in the students.</li> <li>To develop their critical and thinking skills</li> </ul>
CMSK	<ul> <li>Asking Permission</li> <li>Giving Permission</li> <li>Refusing Permission</li> <li>Thanking</li> </ul>	Enhance day to day communication skills.
Phonetics	<ul><li>P</li><li>Q</li><li>R</li><li>S</li></ul>	To identify different alphabet sounds, practice their pronunciation and use correctly in daily life.

# **NOVEMBER**

LESSON/ TOPIC	STRATEGY & ACTIVITIES	LEARNING OUTCOMES
King Thrush beard SDG-10,4	<ul> <li>Brain storming session.</li> <li>GO-Concept Map</li> <li>Crown Making Activity</li> </ul>	<ul> <li>The learners will-</li> <li>Understand the story, develop imagination &amp; humbleness.</li> <li>Develop thinking skills, decision making and problem solving.</li> <li>Value incorporated:</li> <li>Be respectful and polite towards others.</li> <li>Virtue of hard work.</li> </ul>

Writing skills  Formal letter and  Application  writing	Practice of Formal letter writing	<ul> <li>Improvisation of writing skills.</li> <li>Write formal letter with correct format ,style and expression.</li> </ul>
Prepositions	<ul><li>Live Examples and demonstration.</li><li>Dic to Draw</li><li>Where is my ball</li></ul>	<ul> <li>Learn the correct usage of prepositions according to the situation/ time /location.</li> <li>Develop alertness, confidence.</li> </ul>
Reading Comprehension	The clever fox Sub skills: Prediction Based	<ul> <li>To improve critical thinking</li> <li>To develop love for reading.</li> </ul>
CMSK	<ul> <li>Intending to do something</li> <li>Refusing to do something</li> <li>Expressing likes and interests</li> <li>Expressing dislikes</li> </ul>	Enhance day to day communication skills.
Phonetics	<ul><li>T</li><li>U</li><li>V</li><li>W</li></ul>	To identify different alphabet sounds,     practice their pronunciation and use     correctly in daily life.

## **DECEMBER**

LESSON/ TOPIC	STRATEGY & ACTIVITIES	LEARNING OUTCOMES
In the Land of the Lilliput SDG-14,16 and 17	<ul> <li>Brain storming session</li> <li>Concept Map-Characters, Theme, Events etc.</li> <li>Video based on the chapter.</li> <li>Interview with Gulliver</li> </ul>	<ul> <li>Learn antonyms, vocabulary words.</li> <li>Develop thinking skills.</li> <li>Value incorporated</li> <li>Be helpful and caring.</li> <li>Positive attitude</li> </ul>
	<ul> <li>Videos</li> </ul>	Learn about the different kinds of the adverbs

Adverbs	<ul><li>Adverb song Enactment</li><li>Fill in the blanks</li><li>Worksheets</li></ul>	
Diary Entry	<ul> <li>Discussion on the given situations.</li> <li>.</li> </ul>	<ul> <li>Improvisation of writing as well as communication skills by giving different topics/ situations to the students.</li> <li>Learn to express their personal feeling according to the information provided.</li> </ul>
Reading Comprehension	Sub skill: Sequencing	
CMSK	<ul> <li>Asking for advice</li> <li>Giving for advice</li> <li>Making predictions</li> <li>Interrupting</li> </ul>	Enhance day to day communication skills.
Phonetics	<ul><li> X</li><li> Y</li><li> Z</li></ul>	To identify different alphabet sounds, practice their pronunciation and use correctly in daily life.

## **JANUARY**

LESSON/ TOPIC	STRATEGY & ACTIVITIES	LEARNING OUTCOMES
Rizi ,the alien	<ul> <li>Brain storming session-Do Aliens exist?</li> </ul>	The students will be able to-
SDG-17	Vocabulary building-Cross	Learn antonyms, vocabulary words.
	Word	<ul> <li>Develop critical thinking, High order thinking skills.</li> </ul>
		Value incorporated
		Be helpful and caring.

		Positive attitude
Interrogatives	<ul><li>Videos</li><li>'Wh'Family Chart</li><li>Worksheets</li></ul>	<ul> <li>Recognize the use of question marks at the end of Interrogative Sentences.</li> <li>Frame Interrogative sentences</li> </ul>
Subject and Predicate	<ul> <li>Gap filling, matching the correct pair.</li> <li>Arrangement of words to frame meaningful sentences.</li> </ul>	Understand the correct structure of a sentence
Paragraph Writing	<ul> <li>List ideas related to the topic.</li> <li>Plan the point of view and verb tense to be used.</li> <li>Plan the sequence in which ideas will be expressed.</li> </ul>	Write a paragraph containing a topic sentence, supporting details and conclusion
Reading Comprehension	Sub skill: Sequencing	
CMSK	<ul> <li>Warning</li> <li>Making complaints</li> <li>Asking for clarification</li> <li>Explaining &amp; justifying</li> </ul>	Enhance day to day communication skills.
Phonetics	He think June thair this	To identify different alphabet sounds, practice their pronunciation and use correctly in daily life.

## **FEBRUARY**

# **Revision and Final Term Exams**

#### **Holiday Homework**

#### **Summer Vacation**

- **1.** Every family has story to tell. Share any one memorable moment with pictures that you experienced in your vacation.
- **2.** Make a book mark and write a famous quote by a well known Author or Poet.
- **3.** Make an attractive poster/chart on an A3 size sheet on the given topic.

Roll no.1 -10 - Collective Nouns

Roll no.11 -20 -Gender

Roll no. 21-30 - Homophones


Roll no. 31-40 – Cleanliness is godliness

Roll no. 40 and above - My country my pride

- **4.** Revise the syllabus covered in April and May.
- **5.** Read any book from the following list of books and write a book review. Follow the Given format.

List of books.

- 1. The Witches Roald Dhal
- 2. The Magic of the lost Temple Sudha Murthy
- 3. Swami and Friends R K Narayan
- 4. The Twits Roald Dhal
- 5. The Enormous Crocodile Roald Dhal



# **Winter Holiday Homework**

Revise the syllabus covered in the class.

# हिन्दी पाठ्यक्रम (२०२३–२४) कक्षा – चौथी

# सामान्य निर्देश:-

- 1. राष्ट्रभाषा के रुप में भावात्मक एकता का विकास करना।
- 2. स्वयं को अभिव्यक्त करने की कला विकसित करना।
- 3. विद्यार्थी को शुद्ध बोलना, पढ़ना व लिखना सिखना।
- 4. स्पष्टीकरण करने की क्षमता प्रदान करना।
- 5. पाठ्य सामग्री का आसपास के जीवन से तालमेल बिठाना।
- व्याकरण के नियमों को समझाना, उनकी त्रृटियों तथा अशुद्धिकरण निवारण की क्षमता
   प्रदान करना।
- 7. बच्चों में जिज्ञासा तथा कौतूहल पैदा करना।
- 8. विद्यार्थियों में आस्थायुक्त आधुनिक जीवन मूल्यों का विकास करना।
- 9. बच्चों को वर्णों से शब्द, शब्दों से वाक्य, वाक्यों से सुंदन रचना का निर्माण करना।
- 10. स्मरण शक्ति का विकास, कला, तर्क चिन्तन, बौद्धिक नैतिक तथा निर्णायक क्षमता का विकास करना।

# अप्रैल

क्र0सं0	पाठ का नाम	शैक्षणिक विधि / सहायक	शैक्षणिक उद्देश्य
		सामग्री	
	भाषा बारहखड़ी,	वाचन तथा एक स्वर में	वर्णमाला तथा विभाजन,
	वर्णमाला, वर्तनी ज्ञान	बोलकर	मात्राओं का ज्ञान, भाखा
			तथा लिपि से अवगत
			कराना ।
1	पाठन – फैलती चप्पलें	पाठ का वाचन कराना,	श्रम की भावना जागृत
		वार्तालाप द्वारा समझाना।	करना, बुजुर्गों का सम्मान
			तथा आपसी प्रेम का भाव
2	पाठ – 2	कविता द्वारा लय स्वर,	प्राणियों के प्रति प्रेम, हिम्मत
	उल्टा–पुल्टा (कविता)	रमरण शक्ति का विकास	से आगे बढ़ना एवं परिश्रम
		तथा विभिन्न जीव जन्तुओं	का महत्व।
		के चित्र दिखाना।	

क्रियात्मक कार्य	जलीय / स्थलीय जीव	छात्रों में कल्पना शक्ति का
पर्यायवाची शब्द, संज्ञा	जंतुओं की जीवन शैली	विकास।
व प्रकार।	सचित्र वर्णन।	

# मई

क्र0सं0	पाठ का नाम	शैक्षणिक विधि / सहायक	शैक्षणिक उद्देश्य
		सामग्री	
	पाट–3 अनोखा ढंग	पाठ का पठन–पाठन, शुद्ध	स्वदेश प्रेम, त्याग, निस्वार्थ
		उच्चारण, घटना का वर्णन	सेवा और शब्द भण्डार में
		तथा गाँधी जी की वस्तुओं	वृद्धि ।
		का वार्तालाप	
	व्याकरण		
	सर्वनाम व प्रकार	चित्रों के द्वारा सिखाना।	
	युग्म शब्द		
	वाक्यांश के लिए एक	कक्षा में से कुछ उदाहरण	अपने आस पास की
	शब्द	पुछनकर सिखाना।	वस्तुओं द्वारा व्याकरण
	अनुस्वार व		ज्ञान।
	अनुनासिक		
	क्रियात्मक कार्य	गाँधी जी के चित्र बनाकर	राष्ट्रपिता महात्मा गाँधी जी
		नाम लिखना	के जीवन परिचय से छात्रों
			को अवगत कराना।
		गॉधीजी के जीवन से जुड़ी	
		कोई अन्य घटना कक्षा में	
		सुनाना	

# जुलाई

क्र0सं0	पाठ का नाम	शैक्षणिक विधि / सहायक	शैक्षणिक उद्देश्य
		सामग्री	
	पाट-4 मित्रता	पाठ का पठन–पाठन, शुद्ध	आपसी प्रेम पारिवारिक सुख
		उच्चारण, चरित्र चित्रण एवं	तथा सौहार्द।
		मित्रता से संबंधित अन्य	विश्वास का महत्व।
		कहानी	

व्याकरण विशेषण व प्रकार मुहावरे, चित्र वर्णन, कहानी लेखन, लिंग अनुच्छेद लेखन पत्र लेखन	बरसात का एक दिन अपने मित्र को अपने साथ एक रविवार बिताने के लिए	व्याकरणिक तथ्यों से अवगत कराना। वर्षा ऋतु की विभिन्न विशेषताओं से परिचित
	पत्र।	
पाठ–5 सेर को सवा सेर	केवल पढ़ने के लिए (नए शब्दों का ज्ञान)	पाठन क्षमता का विकास, चित्र कथा व लेखन कला का विकास।
क्रियात्मक कार्य	कृष्ण और सुदामा की मित्रता एक सशक्त उदाहरण है। सचित्र व्यक्त कीजिए।	मित्रता का महत्व
पाठ — 6 पहली बारिश (कविता)	सस्वर वाचन, कविता कंठस्थ करना, बारिश का अनुभव करना।	एकता की भावना, प्राणी जगत के प्रति प्रेम उजागर व प्रकृति से संबंध स्थापित व आनन्द लेना,
क्रियात्मक कार्य	वर्षा ऋतु के मुख्य व्यंजनों के चित्र बनाओ और अपने पसंदीदा व्यंजन की विधि लिखो।	कल्पना शक्ति का विकास

# अगस्त

पा	ਾਰ−7	पाठ का पठन–पाठन, शब्दों	बड़ों का आदर, छोटों को
दा	ादी का रेडियो	का शुद्ध उच्चारण,	प्यार, स्वयं के लिए
		अभिव्यक्ति चर्चा।	सिद्द्धांत निर्माण।
व्य	गकरण		·
श्रु	ति सम भिन्नार्थक		

पत्र लेखन  प्रधानाचार्या जी के पुस्तकालय में नवीनतम पुस्तकें मंगवाने हेतु पत्र।  सर्वनाम व प्रकार वचन, विलोम, मुहावरे वाक्यांश के लिए एक शब्द  क्रियात्मक कार्य  पाठ—8  किरसे कहावतों की अनुकरण वाचन, कहानी दुनिया  क्रियात्मक कार्य  क्रियात्मक कार्य  पाठ—9 नानी की नाव चली (केवल पढ़ने के लिए)  प्राचीन से आधुनिक समय तक के मनोरंजन के साधनों में अन्तर बताना।  पाठ—8  पाठ का पठन पाठन, अनुकरण वाचन, कहानी स्वारा व्यक्त करना।  क्रियात्मक कार्य  कहावतों की दुनिया को सचित्र संकलित कीजिए।  पाठ—9 नानी की नाव चली (केवल पढ़ने के लिए)			
पुस्तकालय में नवीनतम पुस्तकें मंगवाने हेतु पत्र।  सर्वनाम व प्रकार वचन, विलोम, मुहावरे वाक्यांश के लिए एक शब्द  क्रियात्मक कार्य  पाठ—8 किरसे कहावतों की दुनिया  क्रियात्मक कार्य  क्रियात्मक कार्य  पाठ—9 नानी की नाव चली (केवल पढ़ने के लिए)  पाठ—9 नानी की नाव चली (केवल पढ़ने के लिए)	अनुच्छेद लेखन	आज का गाँव	गाँव के परिवेश से अवगत
पुस्तकों मंगवाने हेतु पत्र।  सर्वनाम व प्रकार वचन, विलोम, मुहावरे वाक्यांश के लिए एक शब्द  क्रियात्मक कार्य  पाठ–8  किस्से कहावतों की अनुकरण वाचन, कहानी दुनिया  क्रियात्मक कार्य  क्रियात्मक कार्य  पाठ–9 नानी की नाव चली (केवल पढ़ने के लिए)	पत्र लेखन	प्रधानाचार्या जी के	कराना व उसका बदलता
सर्वनाम व प्रकार वचन, विलोम, मुहावरे वाक्यांश के लिए एक शब्द  क्रियात्मक कार्य  पाठ—8  किस्से कहावतों की दुनिया  क्रियात्मक कार्य  क्रियात्मक कार्य  क्रियात्मक कार्य  पाठ—9 नानी की नाव चली (केवल पढ़ने के लिए)		पुस्तकालय में नवीनतम	स्वरुप बताना।
वचन, विलोम, मुहावरे वाक्यांश के लिए एक शब्द भण्डार में वृद्धि शब्द कियात्मक कार्य प्राचीन से आधुनिक समय तक के मनोरंजन के साधनों की सचित्र तालिका बनाओ।  पाठ-8 पाठ का पठन पाठन, अनुकरण वाचन, कहानी दुनिया सुनाना तथा छात्रों द्वारा विचार व्यक्त करना।  क्रियात्मक कार्य कहावतों की दुनिया को सचित्र संकलित कीजिए।  पाठ-9 पाठन, अनुकरण वाचन संज्ञा शब्दों का ज्ञान, जिज्ञासा, धेर्य, संघर्ष सहानुभूति।		पुस्तकें मंगवाने हेतु पत्र।	
वाक्यांश के लिए एक शब्द  क्रियात्मक कार्य  प्राचीन से आधुनिक समय तक के मनोरंजन के काल के साधनों में अन्तर साधनों की सचित्र तालिका बताना।  पाट-8  फिरसे कहावतों की अनुकरण वाचन, कहानी पुनिया अनुकरण वाचन, कहानी पुनिया वचला कहावतों की दुनिया को सचित्र संकलित कीजिए।  पाट-9  नानी की नाव चली (केवल पढ़ने के लिए)	सर्वनाम व प्रकार		
प्राच्ये प्राचीन से आधुनिक समय प्राचीन काल और आधुनिक काल के साधनों में अन्तर साधनों की सचित्र तालिका बताना।  पाठ—8 पाठ का पठन पाठन, जानकारी के अभाव में कार्य न करसो। कहावतों की सुनाना तथा छात्रों द्वारा परिचय व प्रयोग।  क्रियात्मक कार्य कहावतों की दुनिया को सचित्र संकलित कीजिए।  पाठ—9 पाठन, अनुकरण वाचन संज्ञा शब्दों का ज्ञान, जिज्ञासा, धेर्य, संघर्ष सहानुभूति।	वचन, विलोम, मुहावरे		
क्रियात्मक कार्य पाठ-8 किर्यात्मक कार्य पाठ-8 किरसे कहावतों की सुनाना तथा छात्रों द्वारा विचार व्यक्त करना।  क्रियात्मक कार्य  पाठ-9 नानी की नाव चली (केवल पढ़ने के लिए)	वाक्यांश के लिए एक		शब्द भण्डार में वृद्धि
तक के मनोरंजन के साधनों में अन्तर साधनों की सचित्र तालिका बनाओ।  पाठ-8 फिर्स कहावतों की अनुकरण वाचन, कहानी दुनिया सुनाना तथा छात्रों द्वारा विचार व्यक्त करना।  क्रियात्मक कार्य कहावतों की दुनिया को सचित्र संकलित कीजिए।  पाठ-9 नानी की नाव चली (केवल पढ़ने के लिए)	शब्द		
साधनों की सचित्र तालिका बताना।  पाठ—8  पाठ का पठन पाठन, किस्से कहावतों की अनुकरण वाचन, कहानी दुनिया  क्रियात्मक कार्य  कहावतों की दुनिया को सचित्र संकलित कीजिए।  पाठ—9  नानी की नाव चली (केवल पढ़ने के लिए)	क्रियात्मक कार्य	प्राचीन से आधुनिक समय	प्राचीन काल और आधुनिक
बनाओ।  पाठ—8  पाठ का पठन पाठन, किस्से कहावतों की अनुकरण वाचन, कहानी दुनिया  क्रियात्मक कार्य  कहावतों की दुनिया को सचित्र संकलित कीजिए।  पाठ—9  नानी की नाव चली (केवल पढ़ने के लिए)		तक के मनोरंजन के	काल के साधनों में अन्तर
पाठ—8		साधनों की सचित्र तालिका	बताना।
किस्से कहावतों की अनुकरण वाचन, कहानी प्रिचय व प्रयोग।  विचार व्यक्त करना।  क्रियात्मक कार्य कहावतों की दुनिया को सचित्र संकलित कीजिए।  पाठ-9 नानी की नाव चली (केवल पढ़ने के लिए)		बनाओ ।	
दुनिया सुनाना तथा छात्रों द्वारा परिचय व प्रयोग।  क्रियात्मक कार्य कहावतों की दुनिया को सचित्र संकलित कीजिए।  पाठ-9 नानी की नाव चली (केवल पढ़ने के लिए)	पाठ-8	पाठ का पठन पाठन,	जानकारी के अभाव में कार्य
विचार व्यक्त करना।  क्रियात्मक कार्य कहावतों की दुनिया को सचित्र संकलित कीजिए।  पाट-9 पाठन, अनुकरण वाचन संज्ञा शब्दों का ज्ञान, जिज्ञासा, धैर्य, संघर्ष सहानुभूति।	किस्से कहावतों की	अनुकरण वाचन, कहानी	न करना। कहावतों का
क्रियात्मक कार्य कहावतों की दुनिया को सचित्र संकलित कीजिए।  पाठ-9 पाठन, अनुकरण वाचन संज्ञा शब्दों का ज्ञान, जिज्ञासा, धैर्य, संघर्ष सहानुभूति।	दुनिया	सुनाना तथा छात्रों द्वारा	परिचय व प्रयोग।
सचित्र संकलित कीजिए।  पाठ—9  पाठन, अनुकरण वाचन  संज्ञा शब्दों का ज्ञान,  जिज्ञासा, धैर्य, संघर्ष  (केवल पढ़ने के लिए)		विचार व्यक्त करना।	
पाठ—9 पाठन, अनुकरण वाचन संज्ञा शब्दों का ज्ञान, नानी की नाव चली (केवल पढ़ने के लिए) पाठन, अनुकरण वाचन संज्ञा शब्दों का ज्ञान, जिज्ञासा, धेर्य, संघर्ष सहानुभूति।	क्रियात्मक कार्य	कहावतों की दुनिया को	
नानी की नाव चली (केवल पढ़ने के लिए) जिज्ञासा, धैर्य, संघर्ष सहानुभूति।		सचित्र संकलित कीजिए।	
(केवल पढ़ने के लिए) सहानुभूति।	पाठ—9	पाठन, अनुकरण वाचन	संज्ञा शब्दों का ज्ञान,
, , ,	नानी की नाव चली		जिज्ञासा, धैर्य, संघर्ष
	(केवल पढ़ने के लिए)		सहानुभूति।
अपाठत गद्याश अभ्यास कराना।	अपठित गद्यांश	अभ्यास कराना।	

# सितम्बर पुनरावृत्ति कार्य (पाठ 1 —9)

# अक्टूबर

क्र0सं0	पाठ का नाम	शैक्षणिक विधि / सहायक	शैक्षणिक उद्देश्य
		सामग्री	
	पाट–10 एक बौना और	पाठ का पठन-पाठन,	परिश्रम का महत्व, जिज्ञासा,
	लकड़हारा	वर्णनात्मक अध्ययन, शुद्ध	धैर्य एवं सहानुभूति।
		उच्चारण तथा कहानी	
		सुनाना।	

पाट—11	सस्वर वाचन, कविता	प्रकृति के प्रति प्रेम उजागर
मौसम (कविता)	कंटस्थ कराना।	करना तथा पेड़ों का
		महत्व
व्याकरण		
वचन, नुक्ता, समानार्थी		
•		
अनुच्छेद लेखन	श्रम का महत्व	
	0 0 1 1	
क्रियात्मक कार्य	1. कच्ची सब्जियों से	विभिन्न सब्जियों के महत्व
	सलाद बनाकर सुंदर	से छात्रों को अवगत
	प्रस्तुति कीजिए।	कराना ।
	2. आलू से बनने वाले	
	वयंतनों के चित्र चिपकाओ।	
	3. विभिन्न ऋतुओं में आने	
	वाले त्योहारों के नाम चित्र	
	सहित लिखो।	
पाठ —12	पाठ का पठन पाठन,	खेलों के प्रति चर्चा, लगन,
आँख मिचौनी	कठिन शब्दों का उच्चारण,	परिश्रम व खेल की भावना
(केवल पढ़ने के लिए)	शुद्ध उच्चारण।	जागृत करना।
पत्र लेखन	स्वास्थ्य अधिकारी को	
	। मोहल्ले में फैली गंदगी की	
	सूचना देने हेतु पत्र।	
	7-11 4 1 63 171	

# नवम्बर

क्र0सं0	पाठ का नाम	शैक्षणिक विधि / सहायक	शैक्षणिक उद्देश्य
		सामग्री	
	पाठ—13	कविता का सस्वर वाचन,	कल्पना शक्ति का विकास,
	चतुर चित्रकार (कविता)	कविता कंठस्थ कराना।	हिम्मत से काम लेना व धैर्य
			नहीं खोना।
	पाठ—14	पाठ का पठन–पाठन, शुद्ध	अनुभव—समझ, समय का
	एक थी स्वाति	उच्चारण, घटना वर्णन तथा	महत्व, सकारात्मक सोच।
		साहसी बच्चों के उदाहरण	

व्याकरण		
विलोम, लिंग, विराम		
चिह्न, संयुक्त वाक्य,		
मुहावरे, उपसर्ग प्रत्यय		
क्रियात्मक कार्य	1. स्वयं को चित्रकार मानते	कला के प्रति रुचि जागृत
	हुए अपना पसंदीदा चित्र	करना ।
	चित्रित कीजिए।	
	2. किसी साहसी महिला	
	की वीरता का उल्लेख	
	कीजिए।	

# दिसम्बर

क्र0सं0	पाठ का नाम	शैक्षणिक विधि / सहायक	शैक्षणिक उद्देश्य
		सामग्री	
	पाठ—15	पाठ का पठन-पाठन	भारतीय त्याहारों का ज्ञान
	होली के रंग हजार	त्योहारों पर चर्चा तथा	
		त्योहारो पर छात्रों द्वारा	
		विचार व्यक्त करना।	
	पाठ—16	पाठ का पठन–पाठन,	चिंतन व तर्क शक्ति का
	ऐसे भी बच्चे	सामूहिक चर्चा, अभिनय	विकास, परिक्षमी होना एवं
		कला व शब्द भंडार,	पढ़ाई, लिखाई का महत्व
		तुलनात्मक अध्ययन	
	व्याकरण		
	काल व प्रकार		
	क्रियात्मक कार्य—	प्रिय पर्व के मनाने के	
		कारण, ढंग एवं विशेषताएं	
		प्रवाह रेख द्वारा दर्शाना।	
		2. शिक्षा के महत्व पर	शिक्षा का महत्व बताना।
		स्लोगन बनाओ।	
	अनुच्छेद लेखन	भारतीय त्योहार (दीपावली)	
	पत्र लेखन	परीक्षा में सफलता मिलने	
		पर मित्र को बधाई पत्र।	

क्र0सं0	पाठ का नाम	शैक्षणिक विधि / सहायक	शैक्षणिक उद्देश्य
		सामग्री	
	पाठ-17	कविता का सस्वर वाचन,	कलात्मक ढंग से कविता
	कोयल (कविता)	मधुरता, सामूहिक वाचन।	का निर्माण करना।
	पाठ-18	पाठ का पठन-पाठन व	पोस्टकार्ड की बनावट और
	खत पहुँचे सक्को को	अनुकरण वाचन	प्रयोग से छात्रों को अवगत
	(केवल पढ़ने के लिए)		कराना ।
	क्रियात्मक कार्य –	1. माठी वाणी से सम्बंधित	
	अपठित गद्यांश	दोहे।	
		अभ्यास कराना।	

# फरवरी पुनरावृत्ति कार्य (पाठ 10—18)

# ग्रीष्मावकाश कार्य :-

- 1. लालच बुरी बला है। इस पर एक कहानी लिखिए।
- 2. मात्राओं की घड़ी बनाइए।
- 3. अपने दादा—दादी / नाना—नानी के साथ बिताए अनुभव सचित्र लिखिए।
- हिन्दी व्याकरण का पेड़ बनाइए और रंगों से सुसज्जित कीजिए।

# शीतकालीन अवकाशः

- किसी एक विषय पर चित्र सिहत स्लोगन लिखिए। जैसे जीवन सुरक्षा / प्रदूषण रिहत धरती। शिक्षा का महत्व।
- 2. कोई एक मौसम पर अनुच्छेद याद करके कक्षा में सुनाओ।

# गृह कार्य ए-3 शीट पर करना है।

#### **MATHEMATICS**

#### 2023-24

"Mathematics may not teach us how to add love, subtract hate, but it gives us every reason to hope that every problem has a solution"

Name of the Text Book- Primary Mathematics 4

#### **General Objectives**

- 1. To understand mathematical terms, symbols and concepts.
- 2. To identify mathematical situation in his/her environment.
- 3. To apply his/her skills in solving problems with proper emphasis on neatness, speed and accuracy.
- 4. To apply mathematics in real life situations.
  5. To eliminate the phobia attached with the subject by activity oriented learning and developing positive attitude towards the subject.
- 6. To develop sense of creativity and power of reasoning.7. To encourage students in understanding the mathematical facts by applying and working out the projects in simpler way.
- 8. To develop problem solving approach among children.9. To develop high order thinking skills.
- 10. To develop ability to perform the four basic operations.

\*\*\*\*\*\*\*All Chapters will begin with introduction through Frayer's Method and closed by Minimum Learning Revision sheet & Error analysis questions\*\*\*\*

# **APRIL**

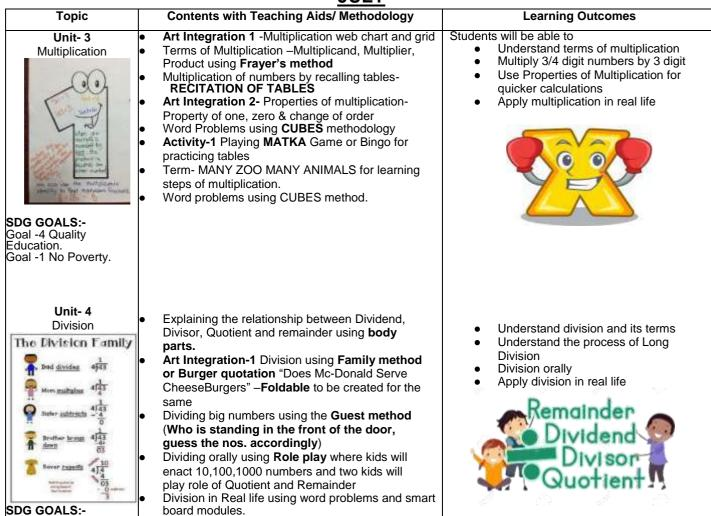
Topic	Contents with Teaching Aids/ Methodology	Learning Outcomes
Unit- 1 Numbers up to 9,99,999  SDG GOALS:- Goal -15 Life on land Goal – 1 No Poverty	<ul> <li>Contents with Teaching Aids/ Methodology</li> <li>Representing 5 or 6 digit numbers on abacus (using previous knowledge of greatest and smallest digit number) Art Integration 1</li> <li>Writing number names and forming numerals with the help of dictation methodology</li> <li>Entering numbers in a Place Value Chart using Number Cards.</li> <li>Understanding of Periods by drawing hamburger and cutting into pieces as shown in text book- Art Integration 2</li> <li>Understanding place value and expanded form using paper folding Activity 1</li> <li>Forming greatest &amp; smallest numbers using given digits (Cards 0 to 9 can be used for the same)</li> <li>Comparing numbers and arranging them in order by comparing places.</li> <li>Activity 2: Write any 5-6 digit number &amp; create a number story.</li> <li>Activity 3: Make a beautiful wall hanging showing periods &amp; places of 6 digits. Place value song- Greatest hun ya smallest hun kaun ye bateygaAudio to be sent on whatsapp.</li> </ul>	Students will be able to  Read, write and recognize 5 or 6 digit numbers  Writing number names  Understanding place value system, expanded form  Writing predecessor/ Successor  Compare numbers and putting in order  Understanding places of periods and separating them using comma (,)  Place Value Abacus: 8 dowels math tool for grade 3.4 and 5
		Constitution of the Consti



### **MAY**

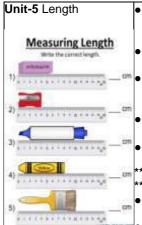
Topic	Contents with Teaching Aids/ Methodology	Learning Outcomes
	<ul> <li>Terms of Addition and Subtraction using Frayer's method</li> <li>Art Integration-1 -Addition and Subtraction Grid and web charts</li> <li>Activity-1 Addition &amp; Subtraction by playing chain game using 2 or more dice.</li> <li>Properties of addition and Subtraction using examples of small numbers.</li> <li>Adding and Subtracting orally with zeros by keeping zeros out.</li> <li>Word Problems using CUBES methodology</li> <li>Art Integration-2 NUMBER SPIDER Subtraction Rhyme- given to kids so that they will remember important steps about subtraction</li> <li>Activity-2: Find the sum and difference of the numbers using number cards of digits 0 to 9.</li> <li>SDG GOALS:-</li> <li>Goal -3 Good health and well being.</li> <li>Goal -7 Affordable and clean energy.</li> </ul>	Define terms like addends, minuend, subtrahend, sum and difference     Arrange 5 digit and 6 digit numbers in proper columns     Add & subtract 5 & 6 digit numbers     Apply properties in solving problems orally     Improve numerical skills     Deal with day to day simple addition and subtraction problems     Calculate mentally

## **JULY**



Division steps song.

Goal -4 Quality Education. Goal -10 Reduced inequalities.



Understanding different units of length and what we measure under each unit through discussion & Questioning.

Standard unit of length and its relevance, TOOLS we use for measuring length.

- Art integration-1Terms of length-Tall, taller, Tallest & drawing objects under different units.
- Activity-1: Measurement using hand span/Ruler of different objects.
- Conversion of units into bigger and smaller unit vice- versa using below

BEST SOCCER MOM\*\*\* (Big to small is Multiply) SILLY BABIES DANCING\* (Small to big is Divide)

- Adding and subtracting different units by arranging and grouping.
- Word problems on length using CUBE METHOD Activity-2 Creating foldable on conversion of
- units.

Research Project-

Explore the heights of all the historic monuments

Goal -9 Industry, Innovations and

of India and also note down it on an A4 size sheet. Convert the heights in meter and centimeter

Unit-6 Weight

SDG Goals:-

Infrastructure.



Understanding different units of Weight and what we measure under each unit through discussion & Questioning.

Standard unit of Weight and its relevance, TOOLS we use for measuring Weight.

- Art Integration-1 Terms of Weight- Heavy, Heavier, Heaviest.
- Conversion of units into bigger and smaller unit vice- versa using below
- Activity-1 Measuring weight of different objects using beam balance.
- Activity-2 Foldable on conversion of units.

\*\*\*BEST SOCCER MOM\*\*\* (Big to small is Multiply) \*\*\*SILLY BABIES DANCING\* (Small to big is

- Adding and subtracting different units by arranging and grouping.
- weight using CUBE Word problems on METHOD

Art Integration activity - Make a collage of the items sold or purchased by measuring their weight.


Unit-7 Capacity

SDG Goals:-

Goal -2 Zero Hunger.

Goal -8 Decent work

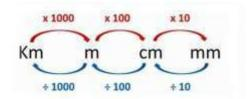
and economic growth



- Understanding different units of Capacity and what we measure under each unit through discussion & Questioning.
- Standard unit of Capacity and its relevance
- Art integration-1 Terms of Capacity-Deep, Deeper, Deepest -
- Activity-1: Showing different containers/measuring cups to express relationship between liters and milliliters
- Activity-2 Conversion of units into bigger and smaller unit vice- versa using below & Foldable.

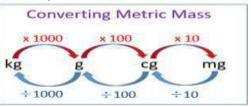
Students will able to

- List various units of length and name its standard unit.
- State relationship between different units of length
- Convert a given number in m into cm and vice versa.
- Convert a given number in km into m and vice versa.
- Add and subtract the given numbers in units of length.
- Measure length using different tools
- Use the knowledge in their daily life problems.



Students will able to

- List various units of weight and name its standard unit.
- State relationship between kg and g
- Convert a given number in kg into g and vice versa.
- Add and subtract the given numbers in units of weight.
- Measure weight in different units
- Use the knowledge in their daily life problems.



#### Students will able to

- List various units of capacity and name its standard unit.
- State relationship between liters and milliliters
- Convert a given number in liters into milliliters and vice versa.
- Add and subtract the given numbers in units of capacity.
- Measure Capacity of any cup or container
- Use the knowledge in their daily life

SDG Goals:-Goal -6 Clean Water and sanitation. Goal -14 Life below water. Goal -15 Life on land.

\*\*\*BEST SOCCER MOM\*\*\* (Big to small is Multiply)
\*\*\*SILLY BABIES DANCING\* (Small to big is Divide)

- Adding and subtracting different units by
- arranging and grouping
  Relating capacity with real life problems using CUBES method

problems. mL + 1000 LITERS MILLILITERS L × 1000

# **SEPTEMBER**

#### Revision for the First Semester Exams

1<sup>st</sup> Semester Examination



## **OCTOBER**

OCTOBER			
Topic	Contents with Teaching Aids/ Methodology	Learning Outcomes	
Unit-10 Angles  SDG GOALS:- Goal -9 Industry, Innovations and Infrastructure. Goal -8 Decent work and economic growth.	<ul> <li>Terms of angles using Frayer's Method.</li> <li>Art Integration-1 Making of angles using arrows and titch button.</li> <li>Classify, measure and draw types of angles based on their degree measure.</li> <li>Understanding the use of PROTRACTOR by smart board modules/ open board protractor.</li> <li>Activity-1 Foldable on type of angles.</li> <li>Activity-2 Angles in Numbers and Alphabets.</li> <li>Art integration-2         <ul> <li>Toothpicks to be pasted in for different type of angles.</li> <li>Angles using elbow, arms, Japanese fan, geometry divider, pencils will strengthen the concept.</li> </ul> </li> </ul>	<ul> <li>Students will able to understand         <ul> <li>the concept of angles;</li> <li>Identify and locate angles in their surroundings</li> </ul> </li> <li>Label and define different parts of an angle(vertex and arms).</li> <li>how to measure the angles with protractor;</li> <li>how to draw angles, name angle and classify according to their types</li> <li>Angles in numeric and Alphabetical system</li> </ul>	
<b>Unit-8</b> Time and Calendar	<ul> <li>Reading time in different ways by using clock model</li> <li>Art Integration-1 Reading calendar and learning days of month by using Fist and Poem</li> <li>Identify and find out leap year, concept of Centurial year.</li> <li>Activity-1 Foldable Understand relationship between seconds, minutes, hours, days, weeks, months and years,</li> <li>Find the sum, or difference between two time durations using conversions</li> <li>Art integration-2 24-hour clock and its conversions</li> </ul>	Students will able to understand	



SDG Goals:-Goal -3 Good Health and well being Goal - 8 Decent Work and Economic growth

- Word problem related to day to day activities
- Activity-2: Making a degree clock by paper folding (linking circles, angles and time).



### NOVEMBER

#### **Contents with Teaching Aids/ Methodology** Topic Learning Outcomes Students will be able to understand Unit - 9 Brief overview of fractions using review exercise Fractions Art Integration-1 Concept of equivalent fractions using Concept of equivalent fractions strip activity and fraction kit/ Fraction disc. find missing numerator or Equivalent fraction using cross multiplication method (by denominator of Equivalent Fractions. making **Butterfly**) Check for equivalence of two fractions Understanding types of fractions with their definitions. Types and fractions with their Express division as sum- Division example in real life of whole numbers with answers Expressing fraction as division sum SDG Goals:as fractions Converting mixed fractions into Activity-1 Convert an improper Goal-4 Quality Education improper and vice versa fraction into mixed fraction and Goal -3 Good Health and vice versa- using Fraction kit well being Real life examples of different types of fraction. Goal-10 Reduced Inequalities. Unit-11 Students will be able to Art Integration-1 Making of photo frame border and Perimeter Understand the Concept of perimeter and decorating it to understand the concept of Perimeter. Concept of Perimeter by touching the Differentiate between closed and open boundary of objects(Closed/open) figures Activity-1 Perimeter using **geo board**, graph sheet and Calculate perimeter of given measuring sides. Developing formula of square and rectangle by measuring figures 2 D shapes as well as its sides. irregular shapes. How to compute formula of perimeter of Activity-2 measuring sides and then finding the perimeter square and rectangle. of objects like handkerchief, top of desk, page of notebook Apply the concept of perimeter in their carom board, ludo board etc. daily life situations. SDG GOALS:-Finding Perimeter of different pictures Using thread, Comparison between Area and GOAL-9 Industry, measuring tape Perimeter Innovations and Infrastructure. Intro to Goal – 15 Life on land erimeter

#### DECEMBER SigoT Contents with Teaching Aids/ Methodology Learning Outcomes Unit-12 Art integration-1 Difference between area and perimeter Students will be able to: Area using Graph sheet. understand the surface of closed Art Integration-2 Compare AREA and figures-squares and rectangles perimeter of different shapes understand the unit of measuring Activity-1 Best unit of measuring area and developing Area calculate area by counting squares that questioning that why square is the best unit? • understand usage of graph sheet as a Why not coins? Why not triangles? BRAIN tool to calculate area STORMING to be done. Explores the perimeter of simple Computation of formulas of area of rectangle and geometrical shapes in terms of different square using graph sheet.(using YouTube videos) 2D shapes as a unit. Word problems related to area. Activity-2 Making a robot & calculating Area of its Hands, Real life usage of area Stomach etc.. SDG Goal:mm sq. mm or mm<sup>2</sup> Goal-7 Affordable and Clean energy cm sq. cm or cm2 Goal-9 Industry innovation and sq. m or ma m infrastructure. Goal-15 life on land km sa, km or km2 Goal-11 Sustainable Cities and communities. Understand concept volume and Art Integration-Introduction of the concept with story of solids THIRSTY CROW Unit -13 Cube is the best unit of Volume Concepts of solids and how they occupy space measuring volume Volume depends upon outer physical objects by Identify dimensions of solid (I,b,h) comparing same things of different sizes. Understand Isometric sheet Activity -1 Why Cube is best unit of measuring Understand volume of cube & Cuboid volume- Using VOLUME model and marbles. Compare perimeter, Area & Volume Activity 2-Volume using counting of cubes-ISOMETRIC sheet Volume of cube and cuboids using formula \*\*\*Foldable to be created on all formula's\*\*\*\*\* SDG Goal:-Goal -3 Good health and

#### **JANUARY**

well being. Goal -14 Life Below

Water

Topic	Contents with Teaching Aids/ Methodology	Learning Outcomes
Unit-14 Fun with Patterns  SDG Goals:- Goal -9 Industry Innovation and Infrastructure Goal -3 Good Health and well being	<ul> <li>Art Integration-1 Types of patterns using Frayer's method</li> <li>Patterns around us and by observation</li> <li>ACTIVITY-1 Geometric patterns, number patterns, Alphabetical patterns, Creating their own patterns</li> <li>Art integration-2 Developing tricks to solve magic square, lolly pop game and number tower by following the rules.</li> <li>Activity-2 Creating pattern using Rangometry-scrap book<sup>16</sup></li> </ul>	Students will be able to  Recognize patterns in real life  Create their own patterns  Define different types of patterns  Understand magic square, number tower, lolly pop game

Month	Topic	Activities	Material Required ***NO SCISSOR****
April	Numbers up-to 9,99,999	Art Integration-1 Numbers on Abacus using Bindi's     Art Integartion-2 Period Ham burger chart as shown in book     Activity-1 Expanded form using paper folding     Activity-2. Number story     Activity-3 Wall hanging	<ul> <li>Bindis, Ruler</li> <li>colors</li> <li>A-4 Sized sheet , sketch pen,</li> <li>Sheets &amp; sketch pens</li> <li>Sheets, fevistick, sketch pens, thread,</li> </ul>
May-July	Addition & Subtraction	Art Integration 1-Addition and Subtraction web charts and Grid.     Number Spider on Addition and Subtraction      Art Integration -2 Subtraction Rhyme.     Activity-1 Playing chain game.     Activity-2 Flash cards activity.	<ul><li>Colors</li><li>Colors</li><li>Sheets &amp; sketch pens.</li></ul>
	Multiplication	<ol> <li>Art Integration-1 Multiplication Web chart</li> <li>Art Integration 2- Property of Zero, One, &amp; Change of order.</li> <li>Acitivity-1 Matka game.</li> </ol>	<ul> <li>Colors</li> <li>Cut out of zero, one and two cars, FEVISTICK.</li> <li>Pot/ Matkas &amp; slips.</li> </ul>
	Division	<ul><li>9. Art integration-1 Foldable on Division family steps</li><li>10. Activity-1 Division ROLE play and Matka games for tables.</li></ul>	<ul> <li>Cutout of burger to explain steps, FEVISTICK.</li> <li>Pairing and grouping of kids</li> </ul>
August	Length  Weight  Capacity	<ol> <li>Art Integration-1 Drawing of objects under different units of length &amp; its terms.</li> <li>Activity-1 Measuring objects using hand span and using inch tape/ruler.</li> <li>Activity-2 Foldable of conversion of units.</li> <li>Art Integration-1 Drawing of objects under different units of weight.</li> <li>Activity-1 Measuring weight of eraser and different objects using beam balance and weight machine.</li> <li>Activity-2 Foldable conversion of units.</li> <li>Art Integration-1 Drawing of objects under different units of Capacity.</li> <li>Activity-1 Measuring water and other liquids using beakers.         <ul> <li>Activity-2 Foldable conversion of units.</li> </ul> </li> </ol>	· · · · · · · · · · · · · · · · · · ·
October	Angles	<ol> <li>Art Integration-1 Making of angles using arrow, titch button.</li> <li>Art integration-2 Angles using toothpicks.</li> <li>Activity-1 Foldable on types of angles</li> <li>Activity-2 Angles in alphabets and numbers</li> </ol>	<ul> <li>Arrow cut outs, Fevistick, colors, titch buttons.         Toothpick, fevistick &amp; sketch pens.     </li> <li>Colors &amp; sheets.</li> </ul>

	Time and Calendar	Art Integration-1 Fist Poem     Art integration-2 24hour clock & its conversion     Activity-1 Foldable of understanding relationships.     Activity-2 Degree clock	<ul> <li>Clock cutout, Fevistick Colors</li> <li>Sheet, colors, Fevistick</li> </ul>
Norvember	Fractions	Art Integration -Equivalent Fractions using strips	<ul> <li>Sheet, colors, Fevistick</li> </ul>
	Perimeter	Finding Perimeter using thread	Thread, 5 objects cuttings pasted in scrap book & glue
December	Area	Counting of squares on graph sheet Also counting the boundary of the sam figure to find the Perimeter.	<ul> <li>Graph sheets, glue</li> <li>8 Rectangular strip cuttings of equal size, glue, colors</li> </ul>
	Volume	<ul> <li>Drawing Picture of Thirsty Crow story</li> <li>Drawing and Counting of cubes using isometric sheet</li> </ul>	Colors and sheet Isometric sheet, glue
January		Winter Holiday Homework & Interdisciplinary Activity	

#### Interdisciplinary Activity- Fun with Math

#### **First Term Activity**

me" as shown in the image. Select questions from below list

Number of letters in my name & divide that by one

The house number in which I live and writing its number name

My birthday date & in which quarter of year does it fall?

My height in inches

Number of teeth I have-Write One Multiplication fact about it.


Your postal code

Number of family members in house, if it is even, add 1 and if it is odd add 2 to the number One more math fact about family

My weight is \_\_\_\_\_ & convert it into grams

I am\_\_\_year old. After 5 years your age will be?

2. Write five lines about yourself and add describing words (adjectives) in it.

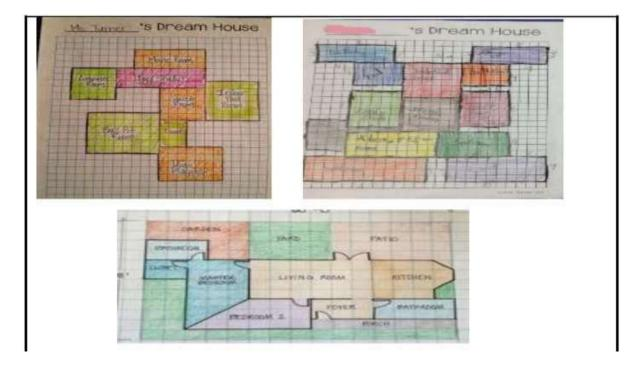


## **SECOND TERM ACTIVITY**

#### Plan your Dream house on graph sheet as shown in the picture.

- 1. Find the Area and Perimeter of each rooms and then find the total Area and perimeter of your dream house. (taking 1 square as 1 square unit).
- 2. Paste the graph on A-3 size sheet. Also, write Area and Perimeter of different rooms on the side of the same sheet.
- 3. Use only 1 graph sheet for this activity.

Note:- submission is compulsory. Marks will be given for the same.



## **Holiday Homework**

#### SUMMER BREAK HOMEWORK

- 1. Do one question of each operation +, -, x,  $\div$  by using 4-5 digit numbers in a separate notebook for 15 days(date wise)
- 2. Recite and learn multiplication tables 2 to 20 by heart and write tables 12 to 20 in your maths notebook.
- 3. Revise Unit 1 and 2 for the Periodic Test -1.
- 4. Make a beautiful chart of any Maths topic of your own choice on A-3 size sheet.

5.



Make At least 3 tables.

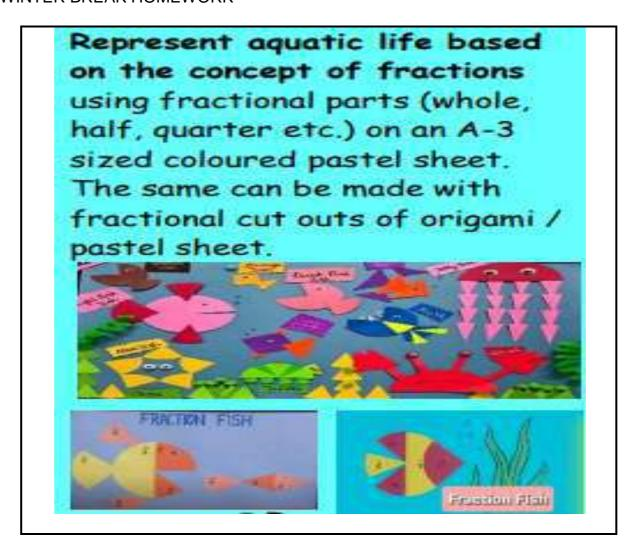
## **OR**

## 5. Make your own story based on any one of the math topic you have studied till yet.

- Give an interesting title to your story.
- Make your story beautiful and creative using colors, pictures / drawings.
- You can choose your favourite cartoon characters for the story.
- Also, frame 2-3 question based on the story.
- Use A-4 size sheet.
- Do not copy from internet.

NOTE:- submission is compulsory. Marks will be given for the same.

#### **❖** WINTER BREAK HOMEWORK



# ACADEMIC PLANNER (2023-24) GENERAL SCIENCE CLASS -IV



# **Objectives of teaching Science-**

- To foster the child's natural curiosity.
- To make the use of science in day-to-day life.
- To develop scientific approach to problem solving skills.
- To understand ways of preserving natural resources.
- To learn about plants and animals through interaction with immediate environment.
- > To empathize with all living beings.
- To develop neat and orderly habits.
- To build a scientific vocabulary.
- > To explore ways of protecting environment.
- To develop critical and analytical thinking
- > To encourage children towards sustainable development.
- To guide children towards understanding key scientific concepts.

# **APRIL**

TOPIC	Teaching	Learning outcome
	Aids/Methodology	
L-2 Plants Parts of the plant and their functions.  Types of root(tap & fibrous)	- Garden visitExplain parts of a plant by using realia -Demo on tap root and fibrous root.	Learners will be able toRecall parts of a plant and explain their functions.
Special roots and their functions	-Video showing special roots and their functions.	-Differentiate between tap and fibrous root.
<b>建业事</b>	Hands on activity - Making model of tap root and fibrous root using waste material.	-Enhance observational skills.
		-Understand the different functions of roots.
	-Scrapbook activity	Value inculcated- Joy of giving like
	Collect and paste the pictures of different plants having different types of roots from magazines, books etc.	plants.
	Web chart on -i) types of root. ii) Special functions of root. Awareness-SDG-15 life on land	

# MAY

TOPIC	Teaching Aids/Methodology	Learning outcome
L-1 My Body  External and internal organs Digestive System Mouth	- Identify and classify the pictures (organs)given in power point presentation as external and internal organs.	-Cite examples of Internaland external organsIdentify different types of
Definition of	-Mind map on different types of teeth andtheir functions.	teeth.
digestion	-Hands on activity-Clay/peanut	
Different parts of digestive system and their location and functions  Sallvary gland: Stomath Large Intestine Appendix Appendix Recturs  Appendix A	model of human denture. (scrapbook activity)  -Demonstration of how to brush our teeth.  - Video showing different parts of digestive System.	Identify and explain parts of Digestive system and their roleUnderstand the process of digestion. Define various terms related to Digestive systemAdopt healthy and
Importance	-Fussing with definition.	clean way of living.
of eating	- Slogan writing on good eating habits.	-Value learnt- Sharing is caring. Safe eating
clean and	Awareness-SDG 3- Good health and well being	habits
fresh food	3 GOOD HEALTH  AND WELL-BEING	

# **JULY**

fferent picture of en in the book. sit and observation and bud.  - List different flowers and fruits.
en in the book. sit and observation
sit and observation
14 441
using real aidRecognize
rideos on flowers seasonal flowers
and their uses. and fruits and
the given fruits name them.
-Classify summer and
ower bookmark winter flowers and fruits.
-Compile uses of
flowers and fruits.
Value inculcated-
Develop sensitivity towards flowers and not
pluck /hurt them
n on importance of
lowers.

# **TOPIC**

#### L-4 Plants around us

Definitions
Habitat, Terrestrial plants
and aquatic plants



Adaptations of terrestrial plants

Adaptations of aquatic

# Teaching Aids/Methodology

Introductory activity: -

- -Classify the given pictures according to the places where they grow.
- -Video Story of a Lost plant (explain different habitats)

Fussing with definition.

- -Web chart on terrestrial Plants and aquatic plants.
- -Video showing different adaptations of terrestrial plants and aquatic plants.
- -Make a model of cactus plant using clay/dough and toothpicks



- Web chart on aquatic plants.
   Video showing adaptations of aquatic plants.
- Hands on activity using tomato and a potato in a bowl of water to show how aquatic plants float on

# Learning outcome

Classify plants according to their habitats.

- -Analyze how plants adapt according to their surroundings.
- -Define -habitat, adaptations, terrestrial plants, aquatic plants etc.
- -Differentiate between floating aquatic plants and fixed aquatic plants.
- -Explain the harmful effects of weeds.
- -Understand how airfilled cavities help aquatic plants to float on water.
- -Acquire knowledge about cultivation of Plants. Cultivation of plants.
- -Differentiate between weeds and cultivated plants

plants

Cultivated plants Weeds ploughing



Steps of farming

water.

-Video showing cultivation of plants.

Sequencing the steps of farming.

Awareness-SDG 15- life on

land

-Appreciate the beauty of nature

Value learnt-Patience and Diligence (like a farmer has).

# **AUGUST**

#### **TOPIC** Teaching Aids/Methodology Learning outcome Water scarcity Activity-Show uses of water - By using ice-cream sticks and cut -Cite examples of various and water conservation outs of water drops. Uses of water in daysources of water to-day life -identify pictures of natural Why earth is known -differentiate sources and saltwater sources. as blue planet between fresh and sea water. -Video showing Differentiate between factors water fresh and sea/ocean shortage -Infer factors causing water - Web chart on shortage of water. factors causing water Factors causing scarcity. -Understand the need of shortage of water -Fussing with definition. -Explain through pictures conserving water on Water conservation - Survey -Uses of water at homes planet earth. -Water conservation week

Ways of water conservation in daily life

Ways of large -scale water conservation

Dams

Rain water harvesting



### celebration

- -Video on irrigation of fields
- -Model of sprinklers /bottle

fountain

- -PPT on uses of dams
- -Poster on water conservation



Awareness-SDG 6 -Clean water and Sanitation

- -Understand methods of rainwater harvesting.
- -Value inculcated-Saving every single drop of water

# SEPTEMBER REVISION FOR FIRST SEMESTER EXAMINATION

# **OCTOBER**

# **TOPIC**




L-5 Birds – Beaks And

### claws

Beaks and their use Types of beaks

Definition- preening



Birds of prey

Feet & claws and their use

Types of claws

# Teaching Aids/Methodology

- -Introduction by using different food items and the tools we use to eat them. For example-To eat noodles we use a fork not a spoon.
- -Video showing uses of beak.
- -Explain different types of beaks through pictures given in the ppt.

Web chart on types of beaks

- -Fussing with definition.
- -PPT on different types of claws and their uses.
- -Web chart on types of claws and their uses.
- -collage on different beaks and claws worksheet on scrapbook.

Awareness-SDG15

- life on land

# Learning outcome

- -Identify birds around.
- -Classify the birds according to their beaks and claws.
- -Inculcate bird watching as a habit.
- -Match the beaks and claws with the bird Suggest ways to adapt with the environment/habitat.

Value inculcated- To keep the environment clean like birds.

(vulture)

### **NOVEMBER**

### **TOPIC**

### 1-6 Insects

Names of insects
Special features of insect



# Pollination Social insects

Definitions- i) Apiculture

ii) Sericulture iii) drone

iv) nectar

Useful insects Honeybees

# **Teaching Aids/Methodology**

- -Look at the pictures and name the insects.
- -Explain through PPT.
- -Activity-Make a model of insect by using cut outs and labels its parts.
- -Video showing pollination
- -Explain through pictures given in the ppt.
- -Fussing with definition.

Explain how honeybees make their comb and store honey in the comb through diagram.

-Activity-Making a honeycomb by using paper strips.



- -Video showing how silk moth weaves the cocoon and how silk is obtained from it.
- -Explain through ppt. Explain through video and by showing pictures of harmful insects.

# Learning outcome

- -List the name of different Insects.
- -Identify different parts of an insect and its special features. Enhance vocabulary.
- -Explain the process of Pollination.
- -Define important terms. Develop the habit of teamwork.
- -Differentiate between Harmful insects and Useful insects and list them.

List and practice various ways to protect self from harmful insects.

- -Relate the knowledge of Harmful and useful insects in daily life.
  - -Value inculcated-Every life form **is** important in nature.

Silk moth	- Class quiz -Scrapbook Activity-Paste four
Lac insects Lady bird beetle	wrappers/bands/ realia of different types of mosquito repellant used to protect ourselves from mosquito bite

# **DECEMBER**

Topic	Teaching	Learning
	Aids/Methodology	Outcome
L-7 Food  Food items we get from Plants and animals.  Nutrients  Classify the food	Introduction through activity  Classify the pictures given pictures and paste it under the correct heading.(plant product animal product)  -Fussing with definition.  -Web chart.	-Identify different nutrients present in different food items.  -Categorize food as body Building food, energy giving food, protective food.
based on the functions (food groups)  Vitamins and minerals (sources	Demonstration by using realiaExplain through ppt and videoInteractive session on the importance of balanced dietFussing with definition	Internalize and practice healthy food habits.  -Develop interpersonal and communication skill

and functions) Other
Essentials
(roughage and
water)

**Balanced Diet** 

Activity- 1. Plate a dish (balanced diet)



2.Sorting activity (Roughage)
Fussing with definition.
-Awareness SDG-3 Good Health
and well being



Valuelearnt-Making wise and healthy food choices.

(According to season, age, ailment etc.)

L-9 Safe Handling and Storage of water

Importance of
water for our body
Potable Water
Need for safe drinking
water
Methods of purification
of water

-Activity- Glass watch

(Clean and unclean water).

- -Interaction
- -Demonstration of different methods of purification of water.
- -Activity- Make a model of traditional filter by using plastic bottle, sand, gravel, charcoal,



Reason out for drinking

safe and clean water.
Compile various
methods of purification
of water.

- -Distinguish between Filtration and Chlorination.
- -Show sensitivity towards

Surroundings in which

we live.

Acquire knowledge of

Need for avoiding stagnation of water Ways of proper storage and handling of drinking water Video showing how stagnant waterhelps in breeding of mosquitoes and spreading diseases.

Power point presentation on storage and handling of water.

-Draw/paste pictures of ways of safe handling of drinking water. -Make a rap (safe handling of water) Awareness-SDG 6 -Clean water and Sanitation

6 Clean Water & Sanitation

safe handling and storage of water.

-Value inculcated-Being observant. (Regarding proper disposal of wastewater).

### **JANUARY**

TOPIC	Teaching Aids/Methodology	Learning outcome
L-10 Water Pollution	Explain by showing	-List different
Natural sources of	pictures of different	natural sources
water	sources of waterFussing	of water.
Definition of polluted water,	with definition.	- Analyze the
pollutants and	-Interaction	importance of water in our body.
Water pollution Causes of water	-Video on causes of	-List the causes of water pollution.

### pollution





Effects of water pollution

Prevention of water pollution

- water pollution and harmful effects.
- Activity- preparing textured/ printed sheets using oil spills



- -Explain through discussion.
- -Activity- Collect any five pictures related to water pollution from newspaper, Magazine, internet etc and paste them on A-4 size sheet and write a slogan to stop water pollution.

Scrap book-Paste water filter pictures available near your market.

Awareness-SDG 6 -Clean water and Sanitation



- -Compile the possible solutions to prevent water pollution.
- -Value inculcated

Internalize environment friendly habits and going green.

# **FEBRUARY**

**Revision for Annual Examination.** 

# **SUMMER HOLIDAY HOMEWORK**

- 1. Make a model of digestive system by using cut-outs or waste material.
- 2. Collect information about any five medicinal leaves or plants found in your neighborhood. Dry the leaves and paste them on scrap book. Write few lines about them.
- 3. Make a beautiful chart on A3 sheet on any Science topic of your choice.
- 4. Read NCERT Text book for class IV.

# WINTER HOLIDAY HOMEWORK

- 1. Make a poster on SDG 6 -Clean water and Sanitation on A3 sheet.
- 2. Cut and paste any five types of insects on scrap book and write few lines about them.

### **SOCIAL SCIENCE**

### **Academic year (2023 – 2024)**

### Class IV

### **Objectives of teaching Social Science:**

- 1. To understand our rights and duties as a citizen of India and obey law and order.
- 2. To inculcate love and respect for the country.
- 3. To learn how to care for self and others.
- 4. To develop the spirit of brotherhood.
- 5. To develop respect for rights and opinions of others.
- 6. To develop the sense of social responsibility.
- 7. To develop appreciation of other communities and nationalities.
- 8. To recognise the importance of leisure time activities.
- 9. To appreciate the diversity while respecting self and others.
- 10. To understand the importance of working in harmony.
- 11. To explore the joy of sharing and strive towards a common goal.
- 12. To stimulate power of observation.
- 13. To explore ways of protecting the environment.
- 14. To respect the National Heritage.

### **APRIL**

Topic	Teaching	Activity	<b>Learning Outcome</b>
	aids/Methodology		
Ch-1 Family Relationships  SDG – 4  Quality education.	<ul> <li>Discussion— Types of families</li> <li>Reading and explanation.</li> <li>Discussion on Role of each member.</li> <li>Draw nuclear and joint family.</li> </ul>	• Activity: Role Model	<ul> <li>To be able to use their gross and fine motor skills.</li> <li>To develop a sense of belongingness towards family</li> <li>To identify oneself as a</li> </ul>

			1 0
SDG -3 Good			member of
health and well			the family.
being.			• To
			understand
			the
			importance of
			family.
			<ul> <li>To identify</li> </ul>
			the factors
			responsible
			for the
			changing
			family fibre.
			• To
			understand
			the hierarchy
			in a family
Ch-2	Reading and	• Activity:	To develop
Sensitivity	explanation.	One day	caring
Towards	• Draw the	of "their"	attitude
	sign	Life	towards
Others	language.	(Living	others by
		the life of	watching
		differently	their parents.
SDG – 4		abled).	• To define the
Quality		<ul><li>Braille</li></ul>	terms like
Education		Reading	sign language
Laucation		activity	and Braille.
SDG -10			<ul> <li>To sensitize</li> </ul>
Reduced			children
Inequalities			towards
inequanties			special
			people/others.

# May

Topic	Teaching	Activity	Learning
	aids/Methodology		Outcome
Ch-3	<ul> <li>Discussion</li> </ul>	<ul> <li>Make a</li> </ul>	<ul> <li>Generalise</li> </ul>
Celebrating	on 'Unity in	colourful	that
our Diversity	Diversity.	poster on any	diversity
	Respect for	one festival	creates

	each and	focusing on	variety and
	every one.'	the traditional	richness
SDG – 16	every one.	food/costume.	which
Peace Justice	• Dooding and	100d/costume.	makes our
	Reading and		
and Strong	explanation.		culture
Institutions.			unique.
			• To
			appreciate
			the value
			of
			celebrating
			festivals
			together.
			• To
			inculcate a
			sense of
			pride for
			Indian
			culture,
			music,
			dance etc.
			<ul><li>Understand</li></ul>
			that each
			region or
			community
			celebrates
			marriage in
			its own
			way.

# July

Topic	Teaching	Activity	Learning
	aids/Methodology		Outcomes
Ch-4 An Ideal	<ul> <li>Discussion</li> </ul>	<ul><li>Activity:</li></ul>	<ul> <li>To sensitise</li> </ul>
Home	on features	Compost	children
	of an ideal	Making at	towards their
	home.	home.	surroundings.
SDG – 11	<ul> <li>Reading and</li> </ul>	<ul><li>Draw an</li></ul>	<ul><li>Explain the</li></ul>
	explanation.	ideal home	features of an
Sustainable		highlighting	ideal home.
		its features.	

wellbeing.  sanitation and arour their hom  To deve	d
responsib toward society	op g of ility s
Ch-5 Bricks • Reading and • Brick • Acquire t	
and Bridges. explanation. making knowledge	
<ul> <li>Class activity. brick make</li> <li>Discussion. Drawing process.</li> </ul>	ing
different • To make	
SDG – 9 types of them awa	re
Industry bridges. of modern	ı
innovation and • Making construct	
Infrastructure. bridges materials.	
SDG – 12 from waste material. To exempt the various	-
Responsible kinds of	
consumption bridges as	
and understan	d
production. their construct	

# **AUGUST**

Topic	Teaching	Activity	<b>Learning Outcomes</b>
	aids/Methodology		
Ch-6	<ul> <li>Draw the</li> </ul>	<ul> <li>"Kabad se</li> </ul>	<ul> <li>Explain waste</li> </ul>
Waste	list of things	Jugad"	material and
Management.	which are	(Make any	its hazards for
	thrown	creative	human beings.
	away as	thing using	<ul> <li>To identify</li> </ul>
	garbage or		the source of

_			
SDG – 12 Responsible consumption and production.  SDG – 13 Climate action.	waste in your house every day.  • Reading and explanation.	the waste material).  • Reuse the old notebooks to make attractive letter pads.  • Drawing of blue and green	waste in the house.  • To develop the importance of reduce, recycling and reuse.  • To make them aware of biodegradable
and production.  SDG – 13 Climate	<ul><li>Reading and</li></ul>	old notebooks to make attractive letter pads. • Drawing of blue	the importance of reduce, recycling and reuse.  • To make them aware of
		that are thrown in each of them.	disposal of non-biodegradable wastes.  To classify these wastes as biodegradable and non-biodegradable.

# **SEPTEMBER**

# **Revision and First Semester Examination**

### **OCTOBER**

Topic	Teaching	Activity	<b>Learning Outcome</b>
	aids/Methodology		
Ch-7	<ul> <li>Identification</li> </ul>	<ul><li>Draw the</li></ul>	<ul> <li>Identification</li> </ul>
The Works	of various	pictures to	of various
We Do	kinds of	differentiate	kinds of
	occupation.	between	occupation.

SDG – 5 Gender Equality  SDG -8  Decent work and economic growth.	<ul> <li>Reading and explanation of the chapter.</li> <li>Understand the different types of labour and its importance.</li> </ul>	manual labour and intellectual labour.  • Role play of unskilled, skilled and professional occupations.	<ul> <li>Understand the concept of Dignity of Labour.</li> <li>List the new occupation of recent times.</li> </ul>
Ch-8 Leisure Time  SDG – 03 Good health and wellbeing.	Reading and explanation.	<ul> <li>Make your own indoor game and also mention the rules and regulations.</li> <li>Draw indoor and outdoor games.</li> </ul>	<ul> <li>Define leisure time and understand its importance for every human being.</li> <li>List various activities of ancient and modern times.</li> <li>Classify various games into indoor and outdoor</li> </ul>
Gender Equality			games.  • List the feature of indoor and outdoor games.  • To develop a spirit of sportsmanship.

### **NOVEMBER**

Topic	Teaching aids/Methodology	Activity	Learning Outcomes
Ch-9 Directions	<ul> <li>Identification of directions.</li> <li>Reading and explanation.</li> <li>Draw a compass.</li> </ul>	<ul> <li>Make a poster depicting different road signs.</li> <li>Direction game (pg. no. 70 in the book)</li> </ul>	<ul> <li>To enable the children to know the different directions.</li> <li>Identify the compass and understand its importance.</li> <li>Understand the difference between map and sketch.</li> <li>To identify different states in different directions.</li> </ul>
Ch-10 Travel and Tours.  SDG – 13 Climate action  SDG – 15 Life on land	<ul> <li>Reading and explanation.</li> <li>Discussion – different types of tourism.</li> <li>Discussion on use of Credit and debit cards</li> </ul>	<ul> <li>Brochure making.</li> <li>Itinerary making.</li> </ul>	<ul> <li>Identify different types of tourism in India.</li> <li>Know about the various places of tourist attractions in India.</li> <li>Enlist the steps to improve tourism in India</li> </ul>

	•	To make
		them aware
		of credit
		card to pay
		our bills.

### **DECEMBER**

Topic	Teaching	Activity	Learning
_	aids/Methodology	-	Outcome.
Ch-11 Let us Travel  SDG – 12 Responsible consumption and production.  SDG -8 Decent work and economic growth.	<ul> <li>Importance of transport in our life.</li> <li>Reading and explanation.</li> <li>Tracing environmenta I changes and finding ways to reduce vehicular pollution.</li> </ul>	Prepare a chronologica I album showing all the stages of development of means of transport from early man to the modern man.	<ul> <li>The learners will be able to understand the role of transport.</li> <li>Generalise the factors affecting the selection of transport.</li> <li>Differentiate between rural and urban transportatio n.</li> <li>To make them aware of the need to reduce the pollution.</li> </ul>
Ch-12 Let us Communica te	<ul> <li>Reading and explanation.</li> <li>Various means of Communicati on – Personal and Mass Communicati on.</li> </ul>	<ul> <li>Draw pictures of modern means of communicati on.</li> <li>Radio Jockey Hunt</li> </ul>	<ul> <li>Understand in detail the two types of communicati ons – personal and mass.</li> <li>To make them aware of the</li> </ul>

	<u> </u>	
		development
		in the means
		of
		communicati
		on.
		<ul> <li>Identify the</li> </ul>
		criterion for
		the selection
		of means of
		communicati
		on.
		<ul> <li>To enhance</li> </ul>
		their
		speaking
		skills and
		increase their
		awareness
		regarding
		social issues.

# **JANUARY**

Topic	Teaching	Activity	Learning
	aids/Methodology		Outcomes
Ch-13 India –	<ul> <li>Discussion</li> </ul>	<ul><li>Showing</li></ul>	<ul> <li>Understand</li> </ul>
Our Motherland	on –	physical	that India
	Physical	features of	is a vast
SDG – 16	features of	India with	country.
Partnership for	India.	pulses/clay.	<ul> <li>Learn the</li> </ul>
goals.		<ul><li>Define</li></ul>	states,
		different	Union
SDG – 17 Peace		landforms	territories
justice and		of India	and their
strong		and also	respective
institution.		draw their	capitals.
mstrution.		pictures in	<ul> <li>Recognise</li> </ul>
SDG – 15 Life		the note	the
on land		book.	physical
			features of
			India.

### **FEBRUARY**

### **Revision for Annual Examination**

### **HOLIDAY HOMEWORK**

### **SUMMER**

- 1. Prepare a chart (on A3 size pastel sheet.)
  - 1. Sign language (Roll no. 1-8)
  - 2. Festivals of India (Roll no. 9 -16)
  - 3. Different types of bridges (Roll no.17 -24)
  - 4. Biodegradable wastes and Non Biodegradable wastes(Roll no. 25-32)
  - 5. Indoor and Outdoor games. (Roll no. 33-40)
  - 6. Personal and Mass Communication. (Roll no. 41 and above)
- ➤ Revise the syllabus covered in April and May.
- ➤ "Festivals are a time of fun, frolic and family get together. Each festival gives us a message. Write down the name and the value that you learn from your favourite festival. (Do it on A3 size pastel sheets and also paste pictures.)

### WINTER

1. Revise the topics covered in the second term.

### **General Knowledge (G.K)**

### The Main Objectives are:-

- To increase general awareness.
- To develop knowledge and generate curiosity.
- To stimulate observation skills.
- To develop problem solving skills.
- To inculcate newspaper reading habit.

**April** - Language and Literature

Pages 1 to 5

May - Language and Literature

Pages 6 to 11

July - Language and Literature

**Pages 12 and 13** 

- Environment Around

**Pages 14 and 15** 

August - Environment Around

Pages 16 to 22

September - Environment Around

Pages 23 to 26

Revision

October -World Around

Pages 27 to 32

November - World Around

Pages 33 to 38

**December** -Art and Culture

Pages 39 to 46

January - Math Magic

Pages 47 to 53

February - Math Magic

**Pages 54 to 57** 

-Sports and Games

Pages 58 to 60

# नैतिकशिक्षा(धर्म-शिक्षा)

# सामान्य उद्देश्य—

- १• धर्म में रुचि पैदा करना
- २•नैतिक मूल्यों को ग्रहण कराना
- ३•छात्र छात्राओं को चरित्रवान बनाना
- ४•वैदिक मूल्यों की जानकारी कराना

# प्रथम-सत्र अपैल

	MAKI	
पाठ का नाम	शिक्षण विधि	उद्देश्य
१•प्रार्थना	सस्वर वाचन,सामूहिक गायन,प्रशनोत्तर कराकर	सुखी होने की भावना को साकार करना।
२•आर्यसमाज	पाठ पढ़ाकरआर्य एवं समाज काअर्थ समझाकर,प्रशनोत्तर	आर्यसमाज के प्रतिश्रद्धा उत्पन्न करना।
३•आर्यसमाज के नियम(३से६)	पाठ को पढवा कर,नियमो काअर्थ समझा कर,प्रश्नोत्तर कराकर	आर्य समाज के नियम याद कराना। जीवन मे नियमो का महत्व बताना।

# मई–२०२१

पाठ का नाम	शिक्षण विधि	उद्देश्य
४•गायत्री मन्त्र और	गायत्री का अर्थ समझा कर,गायत्री का शुद्ध	गायत्री जपके लाभ,एवं जप करने की विधि
उसकाअर्थ	उच्चारण,प्रश्नोत्तर कराकर	समझाना।

# जुलाई

पाठ का नाम	शिक्षण विधि	उद्देश्य
५•परमात्माकहाँहै?	पाठ पढा कर,ईश्वर का रूप समझा कर	ईश्वर का सही ज्ञान कराना। परमात्मा के प्रति श्रद्धाभाव रखना।
६•समर्पण(ईश्वरतुम्ही दयाकरो)	गीत का सस्वर सामूहिक गान कराकर,प्रश्नोत्तर एवं भावार्थ	गीत को कंठस्थ कराकर कराना। ईश्वर के प्रति समर्पण भाव रखना।
७•सृष्टिकर्त्ता	पाठ पढाकर,सृष्टिकर्ता को समझाकर,प्रश्नोत्तर कराकर	संसार कैसे बनता है? कौन बनाता है? यह सब समझाना।

### अगस्त

पाठ का नाम	शिक्षण विधि	उद्देश्य
८•शिव कौन है? मृत्यु क्या है?	पाठ पढाकर,शिव का सहीस्वरूप समझाकर,प्रश्नोत्तर कराकर	शिव का सच्चा स्वरूप बताना। शिव के प्रति श्रद्धा कराना।
९•दयानंद बाल प्रशस्ति(सारी दुनिया जगाई)	गीत को सस्वर बुलवाकर,जागृति का ज्ञान कराकर,गीत को याद कराके	दयानंद के प्रतिश्रद्धा रखना। उनके कार्यो को बताना।
१०• बालप्रतिज्ञा(दयानंद केवीरसैनिक)	गीत का सामूहिक गान कराकर पैदा कराना	संकल्प के प्रति जागरूकता।

सितम्बर

पुनरावृत्ति कार्य एवं परीक्षा

# द्वितीयसत्र

# अकटूबर

पाठ का नाम	शिक्षण विधि	उद्देश्य
११• सत्य	पाठ पढाकर,कहानी द्वारा सत्य समझाकर,प्रश्नोत्तर कराकर	सत्य का स्वरूप बताना। सत्य को आचरण मेलाना।
१२•सहनशीलता दादू	पाठ पढाकर,सहनशीलता की कहानी सुनाकर प्रशनोत्तर कराकर,	सहनशीलता की भावना को उत्पन्न करना।
१३• महाराजा रणजीत सिह की उदारता	पाठ पढाकर,रणजीत सिह की कहानी सुनाकर,प्रश्नोत्तर कराकर	उदारता को समझाना और जीवन मे धारण कराना।

# नवम्बर

पाठ का नाम	शिक्षण विधि	उद्देश्य
१४• प्रार्थना(हम बालकों की ओर भी)	भजन का सामूहिक गान कराकर,प्रश्नोत्तर कराकर	प्रार्थना का अर्थ बताना।प्रार्थना का लाभ समझाना।
१५• महावीर स्वामी	पाठ पढाकर,जीवन परिचय समझाकर,प्रशनोत्तर कराकर	महापुरूष के प्रति उदारता एवं श्रद्धा उत्पन्न करना।
१६•महात्मा बुद्ध	बुद्ध की कहानी सुनाकर पढवाकर,प्रश्नोत्तर कराकर	चरित्र से प्रेरणा कराना। श्रद्धा उत्पन्न कराना।

# दिसम्बर

पाठ का नाम	शिक्षण विधि	उद्देश्य
१७• महात्मागांधी	पाठ पढाकर,गांधीजी के बारे मे बताकर,प्रशनोत्तर कराकर	गाँधीजी के कार्यो से अवगत कराना।
१८•	पाठपढाकर,वीरताकीकहानी	वीरताएवंदेशभक्तिकी भावनाउत्पन्नकराना।
महारानीलक्ष्मीबाई		
१९•पुष्पकीअभिलाषा	कविता का सामूहिकगान पुष्प का महत्व समझाना	जीवन मे पुष्प की महत्ता को बताना।
२०•शिष्टाचार	पाठ पढाकर,शिष्टाचार समझाकर	आचरण की महत्ता को बताना।

# जनवरी

पाठ का नाम	शिक्षण विधि	उद्देश्य
२१• वशीकरण	कविता का सामूहिक गान कराकर	वशीकरण का महत्व बताना।
२२• सन्ध्या (१से१२मन्त्र)	शुद्ध उच्चारण कराकर	मन्त्रो को याद कराना।

फरवरी पुनरावृत्ति कार्य एवं परीक्षा

# ART AND CRAFT SYLLABUS – 2023– 2024

CLASS – IV

# **APRIL - MAY**

TOPIC	Methodology	Learning Outcomes
Blending oil pastels	Art file, Oil Pastel	Students will learn
Calligraphy	Colours, Black Pen	form and rhythm in
Doodling		colours and lines.
Warli Art	Art File, Mixed media	They will identify the
		illusion of depth in 2-
		dimensional art work.

# **JULY- AUGUST**

TOPIC	Methodology	Learning Outcomes
Still Life Composition	Step by Step book,	They will develop
	Oil Pastel Colours	compositional
Poster Making	Discussion on recent	techniques.
Slogan Writing	issues of concern.	This will create
		awareness regarding
		the problems and
		their solutions.

# **SEPTEMBER – OCTOBER**

TOPIC	Methodology	Learning Outcomes
Perspective	Step by Step book, Oil	Relation of
	Pastel Colours	mathematics with art
	Demonstration and	is established and
Landscape	Discussion to be held	concept of topics like
Composition	on perspective and its	parallel lines are
	relevance with	made easy.
	mathematics.	Students will develop
	Discussion to be held	compositional
	on the colour scheme.	techniques such as
		perspective in art.

# **NOVEMBER – DECEMBER**

TOPIC	Methodology	Learning Outcomes
Figurative	Step by Step book,	Students will be able
Composition	Oil Pastel Colours	to analyse and apply
		the knowledge of the
Cartoon drawing	Simple figure drawing	elements and
	to be shown on the	principles of art.
	board.	Observational skill
	Emoticons to be	will improve.
	shown.	They will learn to
		showcase emotion
		through art.

# JANUARY – FEBRUARY

TOPIC	Methodology	Learning Outcomes
Animal composition	Step by Step book, Oil	Observational skills
	Pastel Colours	are enhanced by
		telling them to recall.
Create your own	Students will be	Imaginary skill of the
composition	narrated a	students will
	story/situation and	improve.
	will recreate the	Learning of English
	scene.	literature will be fun
		and easy.

# CLASS- IV SUBJECT- ICT

Learning Outcome		Methodology
<u>Abilities</u>		Variety of computer systems like desktop, laptop,
1. Identify various components of	of computer	tablet and smartphone- for Demonstration (through
system		MS Teams)
2. Creative skills using Tux Paint	software	Topic based educational software
3. LOGO- Geometrical shapes an	d drawings using	2. Tux Paint software (Open source)
LOGO		
		3. LOGO
4. Getting acquainted with the W		
identifying cursor. Create, save and op	en a document.	4. Open Office Writer (Open source)
Naming a file		Consula anastina wash
5. Playing with cursor, Editing to	als Linda Bada	5. Sample creative work
5. Playing with cursor, Editing to Insert key for insert and overwrite.	ois- Orido, Redo,	
insert key for insert and overwrite.		
6. Select character, word, senter	ice and	
paragraph. Use cut, copy and paste co	mmands. Use of	
Home, End keys to navigate in a docur		
and Replace		
7. Internet as a powerful tool		

Month	Topic	<b>Related Activity</b>	<b>Learning Objective</b>
April	Computer-A machine 1.Information processing in Humans 2.IPO Cycle 3.Input Output devices 4. CPU and its organization 5.Concept of memory 6.Concept of Hardware & Software	List the various parts of computer available in the lab, classify them into Input, Process and Output and also write the use of each part.	➤ Appreciate the concept of Information processing by identifying Information processing of a child  ➤ Identify various components of computer system with Input /Output devices, memory, CPU etc.
May	More on Tux paint 1.Components of Main Screen 2.Basic Tools (Paint, Line, Shapes, Text, Eraser) 3.Undo and Redo Button	Draw any object using basic tools.	Develop creative analytical skills using Tux Paint software
July	Exploring tux paint 1.Magic tool 2.Stamp tool 3.Creating stories using Tux Paint	Create a moral story using different tools.	<ul> <li>Enhance creative</li> <li>analytical skills using Tux Paint</li> <li>software</li> <li>Develop appreciation for</li> <li>environment ethics-through</li> <li>stories</li> </ul>
August	LOGO-I 1.Introduction to LOGO 2.Working with Turtle 3.Drawing with Logo 4.Logo Commands- FD,BK,RT,LT,CT,home	Draw the initial letter of your name using LOGO commands.	<ul> <li>Develop spatial and geometrical skills using LOGO</li> <li>Appreciate LOGO as a computer language</li> </ul>

Month	Topic	Related Activity	Learning Objective
September	LOGO-II  1.ST, HT, PU, PD, Repeat  2.Drawing various shapes with LOGO	Draw any geometrical shape using Repeat command.	Develop analytical and geometrical skills using LOGO
October	Writer-Getting Started 1.Concept of Open Source and Word processor 2.Using Open Office Writer 3.Basic Components of Writer Window 4.Saving and opening a saved document 5. Closing a file and Exiting office	Identify the toolbars and solve the given crossword.	<ul> <li>➢ Appreciate and understand the concept of Open Source</li> <li>➢ Learn the concept of Word processing</li> <li>➢ Get acquainted with the Writer screen and concept of cursor</li> </ul>
November	Editing in Writer  1. Selection using cursor and commonly used selection keys  2. Use Editing tools- Deletion, Undo, Redo, Insert and use cut, copy and paste commands  3. Use Find and Replace option  4. Use of corresponding keyboard shortcuts	Type the given story and perform the following changes in it- 1. Capitialize heading of the story. 2. Using shortcut keys, copy the second paragraph of the story and paste it at the end of the document.	<ul> <li>Navigating a document</li> <li>Selecting text using cursor</li> <li>Appreciate the use of edit tools</li> <li>Using Editing modes</li> </ul>
December	Internet as a pool of information 1.Connecting to other computers through Internet 2.Use of Internet 3.Searching Internet 4.Search Engines 5.Validating searched information 6.Downloading searched information	Search the information on types of roots, copy and paste the information obtained in writer document.	<ul> <li>➢ Appreciate Internet as a powerful tool</li> <li>➢ Connecting to the world through Internet</li> <li>➢ Learn the use of Internet services-search tools</li> <li>➢ Validating Information</li> </ul>
January	Recapitulation of Second Term curriculum.		

# VOCAL MUSIC 2023 – 2024 CLASS IV SYLLABUS

### **OBJECTIVES**

- Participate as a member of group
- Sing simple songs in English and Hindi

Every class will begin with the chanting of 'OM' (Gayatri Mantra)

THEME CONTENT	TEACHING AID	METHODOLOGY/ ACTIVITY	LEARNING OUTCOME
APRIL: GAYATRI MANTRA, PRACTICE OF PRAYER (Itni shakti & Humko mann ki shakti dena)	HARMONIUM, TABLA	MEMORIZING THE SONG / SINGING	DEVELOPING SINGING SKILLS
MAY:  * SEVEN NOTES (Sa, Re, Ga, Ma, Pa, Dha, Ni) & 5 ALANKARS  *MANTRA (Asto maa sadgamya & Om vishvani deva)	HARMONIUM, TABLA	SING THE NOTES INDIVIDUALLY	LEARNING THE SINGING SKILLS AND TAAL
JULY: SAARE JAHAN SE ACHHA & DAV GAAN & NATIONAL ANTHEM	HARMONIUM, TABLA	GET TO KNOW THE COMMUNITY SONGS and SCHOOL SONG	DEVELOPING RHYTHMIC SENSE & THE FEELING OF PATRIOTISM
AUGUST: VANDE MATARAM, SATRANGI RANGON SE SONG &HUM HONGE KAMYAAB	HARMONIUM, TABLA	*REFINE SINGING AND AAKARS *APPRECIATE GROUP LEARNING	ENJOY THE VARIETY OF SONGS
SEPTEMBER: *DAYANAND KE VEER SAINIK BANENGE *PRABHUJI BHENT DHARU KYA MAI TERI	HARMONIUM, TABLA, MANJIRA	APPRECIATE GROUP LEARNING	DEVELOPING THE AWARENESS ABOUT SWAMI DAYANAND

THEME CONTENT	TEACHING AID	METHODOLOGY/	LEARNING
		ACTIVITY	OUTCOME
OCTOBER:	HARMONIUM,	ENUNCIATE THE	TRADITIONAL
FOLK SONG &	MANJIRA , DHOLAK	LYRICS	MUSIC AND
BHAJAN FOR			COMPETITIVE
VARIOUS			NATURE
COMPETITIONS			
NOVEMBER:	HARMONIUM, TABLA	MORE AND MORE	EXPOSURE
PREPERATIONS FOR		PRACTICE FOR	AND
INTERSCHOOL		PERFECTION	EXPERIENCE
COMPETITIONS			
DECEMBER:	HARMONIUM,	MORE AND MORE	EXPOSURE
SHAANTI PATH AND	TABLA, MARACUS	PRACTICE FOR	AND
PREPERATION FOR		PERFECTION	EXPERIENCE
SPORTS DAY AND			WITH NEW
ANNUAL FUNCTION			OPPORTUNITI
			ES
JANUARY:	HARMONIUM,	LEARN THE SONG	PERFORMANC
PREPRATION FOR	TABLA	AND SING IN CHOIR	E AND STAGE
REPUBLIC DAY			EXPERIENCE
CELEBRATION			
FEBRUARY:	HARMONIUM,	PERFECTIONS	GARNISHED
REVISION OF ALL	TABLA		SINGING
THE PREVIOUS			
SONGS & TALENT			
HUNT			

### CLASS- IV 2023-2024 SUBJECT- SPORTS

# **APRIL & MAY**

Topic	Methodology/Activity	Learning Outcome
March Past Jogging & Running	Demonstration by teacher	<ul> <li>To build up stamina, flexibility and physically fit, healthy and strong.</li> </ul>
		To build up stamina through     March past and strong body
Physical Fitness Exercises	Demo by the teacher	To build up physically fit

# JULY & AUGUST

Topic	Methodology/Activity	Learning Outcome
Stretching like a tree ( Tree Pose )	<ul> <li>Activity:         <ul> <li>In this activity, the children should be made to stand erect, interlock the fingers and lift their palms up, over and head</li> </ul> </li> </ul>	To help the children keep their spine straight
	<ul> <li>Inhale and stretch the arms above the head, while standing on their toes. Then, gently and slowly, start exhaling and lowering the heels back to its staring position. This is one round. Practiced at least two or three time in the morning and in the evening</li> </ul>	<ul> <li>To develop a sense of balance and focus with in them. 2-3 minutes stretching like a tree makes us grow tall</li> </ul>
Agility, Balance and Coordination	<ul> <li>Stanind kho-kho will be played by dividing children in groups.</li> </ul>	To be physically fit
50 & 100 meter race	Children will stand in line. Teacher will show the running postiion and will run. Class will be divided into four groups.	
	Play ground, Lime powder.	

# SEPTEMBER & OCTOBER

Topic	Methodology/Activity	Learning Outcome
Diet-Chart and Balance Diet	Collection of nutritive and junk food.	The best cahrt and presentaion will be applaud in the class.
Balance Biet	<ul> <li>Ask the question?</li> <li>1-What is Balanced Diet?</li> <li>2- What is the importance of proper diet?</li> </ul>	Students will be divided into groups
Behavious and	2- What is the importance of proper diet:	To make oneself aware of the nutritive value of food items
Life skills	<ul> <li>Activity: Role Model</li> <li>Divide the class into group ( maximum eight )</li> </ul>	To make students self aware of the nutritive value of food items
Be responsible and safe	On slip of paper let the students write example of times when kids of their age might feel disappointed or feel like a failure	To make students aware of different types of emotions and correct way of handling.
Physical Fitness Exercises	DEMO and coaching by teacher	To build up Physical fitness and skills

# NOVEMBER & DECEMBER

Topic	Methodology/Activity	Learning Outcome
Ball Throw and Basket Ball Throw	<ul> <li>Ground and Basket- Ball and Lime powder</li> <li>Activity: Ball throw on the spot, and throw in basket ring</li> </ul>	<ul> <li>To build up physical fitness through exercise</li> <li>To build up social values like work, unity, sprtsmanship, muscular development and coordination</li> <li>To build up stamina and flexibility through exercise and as mentioned earlier followed by activity for development and coordination</li> </ul>
Personal Hygience and Meditation	Activity: Open your mouth Ha, Ha, Ha and clean your mouth, wash your hands, Nails. Closed your eyes and fold your hands. Meditation for 5 minutes in each P.T. Period	<ul> <li>Personal hygience is very important</li> <li>Simple breathing exercise which</li> </ul>
Simple Pranayam and Mantra	The importance of yoga and mantra. A small Mat and if Mat is not available; newspaper can be used	are like a mantra to healthy living. A healthy mind rests in a healthy body
Physical fitness exercises: Football Basketball	DEMO by teacher	To build up stamina and skills

# JANUARY & FEBRUARY

Topic	Methodology/Activity	Learning Outcome
Environmental Hygiene	<ul> <li>Students will be asked to bring 1-2 handouts on issues related to environmental hygiene. Thhey will be divided into groups and will ask yo visit various areas of the school such as playground corridors, and drinking water corner,</li> </ul>	<ul> <li>The student will be able to understand the importance of creating hygienic conditions.</li> </ul>
	After the discussions, the students will frame basic ground rules to put up in the classes	<ul> <li>To sit in the circle and square in crouch position and getup from this position to arid early Kho.</li> </ul>
Mini Kho-Kho	Lime powder and play ground.	<ul><li>To run in the direction of the chaser</li><li>Single chain running</li></ul>
	<ul> <li>The students will play in kho-kho field of circle. One group will be the chasing g roup and the other group will be the running group</li> </ul>	<ul> <li>To build up stamina and flexibility through game</li> </ul>
Basket Ball throw	<ul> <li>The students will play in Basket Ball ground and will throw in Basket Ring</li> </ul>	To build up stamina and flexibility through     Basket Ball and Jump and Run
Physical fitness exercises like Jumping Twisting	DEMO by teacher	To build up physically fit